

Status report - PPH activities(JPO)

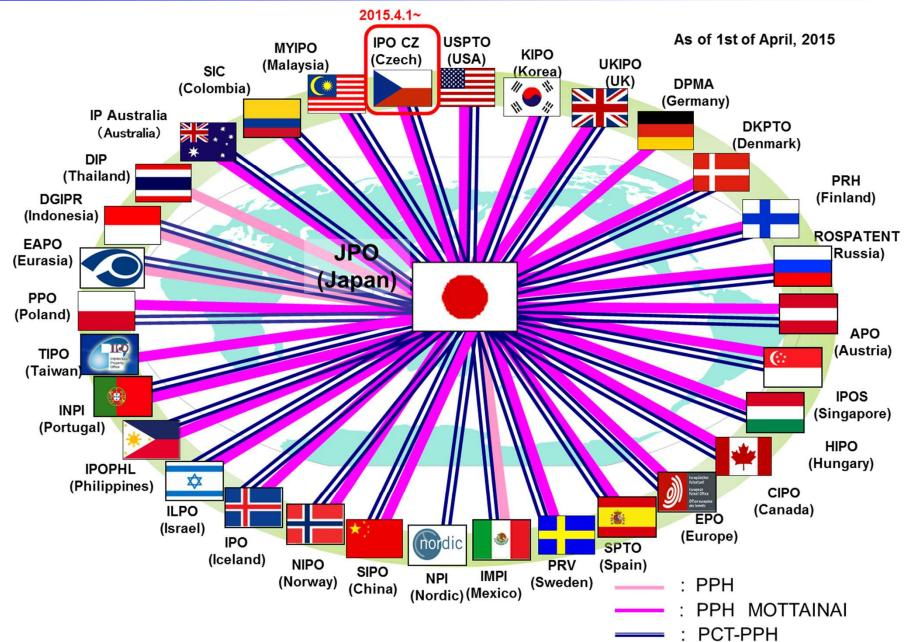
May 21, 2015

Meeting of IP5 Heads of Office and IP5 Industry

JAPAN PATENT OFFICE

Expanding PPH Network

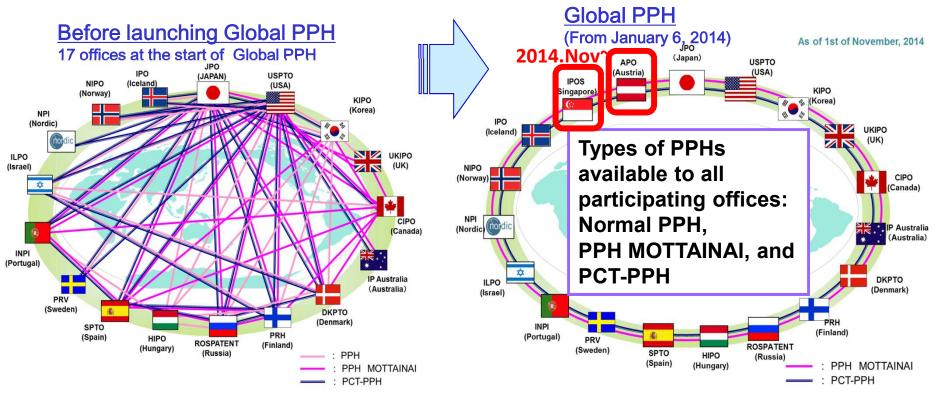




Global PPH (GPPH)



- The launch of a "Global PPH" pilot program within the framework of multiple countries: this program was created by making use of common factors found in the PPH. It commenced on January 6, 2014.
- The Global PPH pilot program enables participating offices to effectively use all types of PPH systems(Normal PPH, the PPH MOTTAINAI, and the PCT-PPH), enhancing userfriendliness.
- At Twenty-Second Session of PCT/MIA, no Authorities opposed that efforts should focus on enlarging the group of Offices participating in the Global PPH scheme.



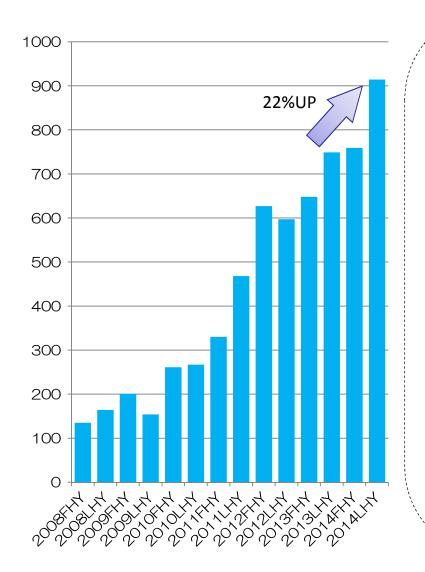
Current Status of PPH







(Except JPO-JPO PCT-PPH)



Bilateral PPH

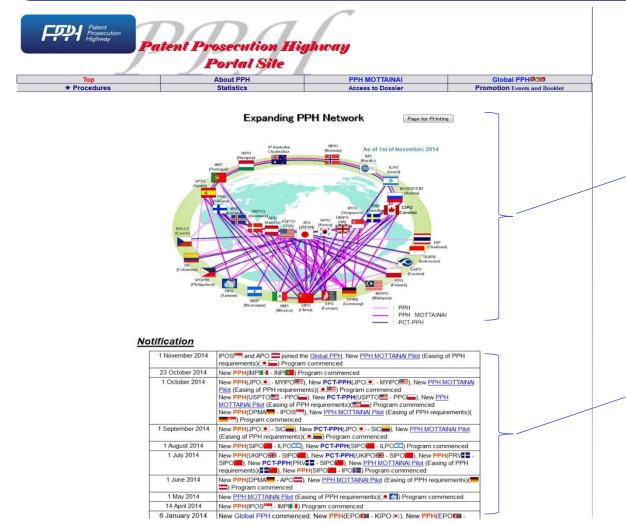
OEE	Number of PPH Requests	OEE	Number of PPH Requests
US	3989	MX	0
KR	359	CN	43
UK	147	NO	1
DE	159	IS	0
DK	52	IL	0
FI	15	PH	0
RU	8	PT	0
AT	4	TW	6
SG	3	PL	1
HU	2	EA	0
CA	30	ID	1
EP	362	TH	0
ES	0	AU	20
SE	2		

PCT-PPH

			``
OEE	Number of PPH Requests	OEE	Number of PPH Requests
US	51	MX	0
KR	129	XN	9
UK	0	CN	107
DK	0	NO	1
FI	5	IS	0
RU	4	IL	4
АТ	0	PH	0
HU	0	PT	0
CA	11	PL	0
EP	1038	EA	0
ES	2	ID	0
SE	28	AU	4
JP	3703		



- JPO manages PPH Portal website.
- http://www.jpo.go.jp/ppph-portal/index.htm
- The information about PPH is posted in this website.
- The "Top" page shows the latest information about IP offices starting PPH.




Network of country / area participating PPH

Starting date and type of PPH among X office and Y office

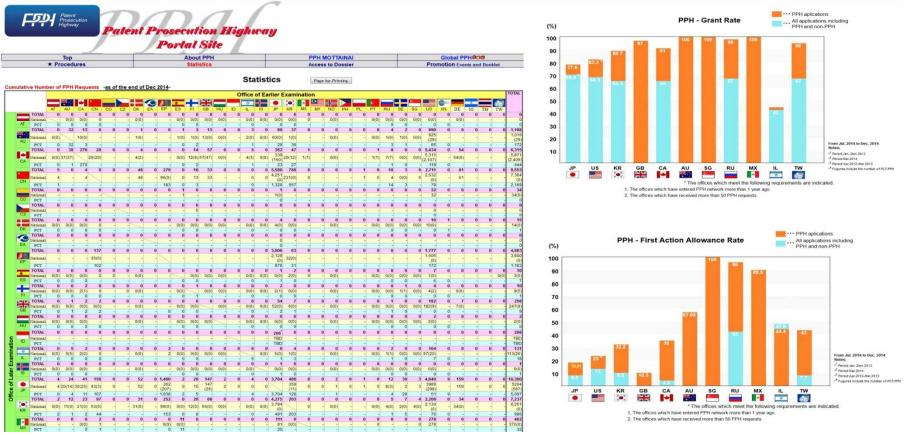


- The "★procedures" page shows type of PPH among X office and Y office.
- If you click an icon in the table below, you can jump to the page introducing a PPH program.



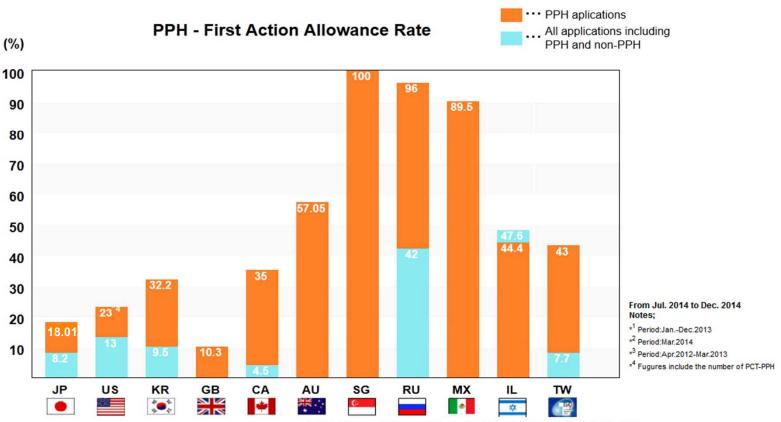


- ■The "Statistics" page shows the latest information about statistics.
- The statistics includes cumulative number of PPH requests, grant rate, First action allowance rate, average pendency from PPH request to First Office Action, Average pendency from PPH request to Final Decision, and average number of office actions.
- JPO collects Statistical data from each IP office in July and January, and updates these data.





- The below figure shows "First Action Allowance Rate".
- These useful data of PPH appear semi-annually in PPH portal website.



* The offices which meet the following requirements are indicated.

^{1,} The offices which have entered PPH network more than 1 year ago.

^{2,} The offices which have received more than 50 PPH requests.



Thank you for your attention