CORRECTIONS FOR FOSR 2009

The numbers in Fig. 3.10 and 3.11 for USPTO of the year 2008 printed in FOSR 2009 were corrected in FOSR 2010.

Some figures, Fig. 3.12, 5.1, 5.3 and 5.9, of FOSR 2009 should be also corrected as below.

Fig.3.12

The figure in parentheses for the year 2007 under "12 389" for from U.S. to R. Korea has been corrected from "10 368" to "12 103". The number "10 368" was the number for the year 2006.

[Corrected chart]

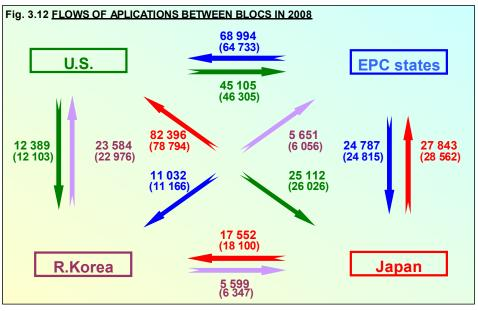


Fig. 5.1

Each ratio used for the Fig 5.1 was those for the 5 years from 2003 to 2007. They were corrected as below.

[Corrected chart]

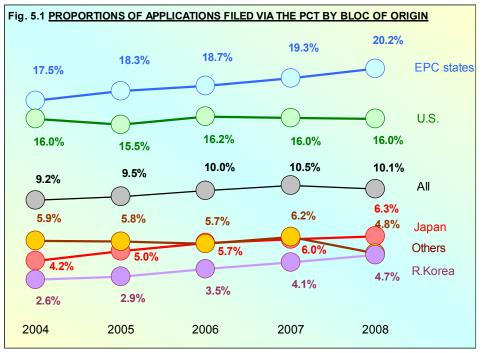


Fig.5.3 Some ratios were corrected as below. [Corrected chart]

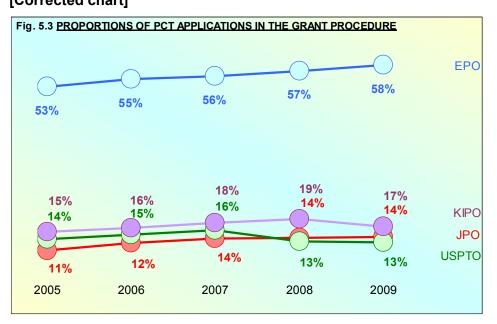


Fig.5.9

The numbers used for "Others" were one year behind. For example, "10 625" for 2005 was the number for 2004. "17 809" for 2009 is also the data for 2008. Fig. 5.9 was corrected here as below.

[Corrected chart]

